

2024 - 2025





GLOBAL GARAGE SOLUTIONS



















Browse through our BODY REPAIR solutions, from our 24-25 general catalog.







473 - AUTO GLASS



484 - BODYWORK HANDLING



489 - BODYWORK LIFTING



491 - BODY REPAIR TOOL CABINET



492 - WELDING & CUTTING



493 - PULLING & RESTRAINING



499 - PLASTIC REPAIRING



502 - BODYWORK PAINTING



507 - DOORS & CABIN



508 - BODYWORK STAPLES

You can find our full range on **clas.com** (or in our general catalog)





## CHOOSE YOUR HEADLIGHT ADJUSTER PROPERLY.

### Points to watch

Before choosing a headlight adjustment device, there are several questions to ask yourself:

- What type of vehicle am I likely to be working on? LV, LCV, HGV, motorcycle?
- How often do I use it?

· do I have a dedicated place in my workshop for this service, and does my location meet the requirements, or do I need to clear the area accordingly? (e.g. laying a rail if it's not flat).

### The different types of light in an optical compartment :

- halogen light
- xenon light
- LED light
- laser light
- "intelligent" light

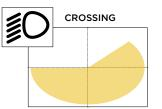


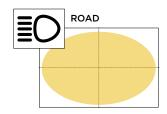
### LEARN MORE

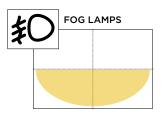
### MATRIX - DLA - ILS : Added segments

The evolution of headlights has led automobile manufacturers to create lighting modules with different construction characteristics.

The projections established by current regulations remain unchanged (low, high and fog lights), but a fourth projection must be controlled depending on the vehicle manufacturer.







# MATRIX SEGMENT DLA SEGMENT ILS SEGMENT

### Adjustment: diagnostics takes over

If segments have been added to the vehicle, the prerequisite for adjusting and checking the position is to connect to the control unit via diagnostics at the ODB socket and set the adjustment mode. the reference parameters for adjusting the segments to be added are defined by the car manufacturer and the vehicle being tested. any operation carried out on the phrases without connecting to diagnostics will be cancelled when the vehicle is started up.

### Update 2020: new segments!

### MATRIX HD

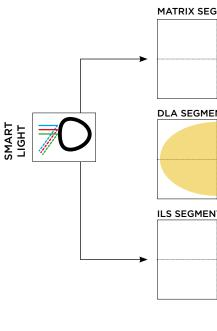


90° HORIZONTAL

headlamp adjuster will enable you to adjust them.

Reminder: the headlamp needs to be updated annually. If you purchased your device before 2020, these new segments will be available with the update.

With the evolution of cars, and indeed of their headlamps, new segments have recently appeared, and our AC 3010





# COMPARATIVE OVERVIEW

REF	AC 2005BL	AC 2013	AC 3010
Vehicle type	\$. E	**	<b>* (</b> )
Intensity of use			
Aligner	Mirror	Double laser	Double laser
Beam reading	Sight	Sight	Camera
Digital luxmeter	Yes	Yes	Yes
Power supply	9V battery	1.5V x3 + 9V battery	12V battery
Light type	Halogen, Xenon, Led	Halogen, Xenon, Led	Halogen, Xenon, Led, <b>Matrix led, Laser</b>
Screen type	Digital	Digital	5.7° color LCD touchscreen
Optional rail	No	Yes	Yes

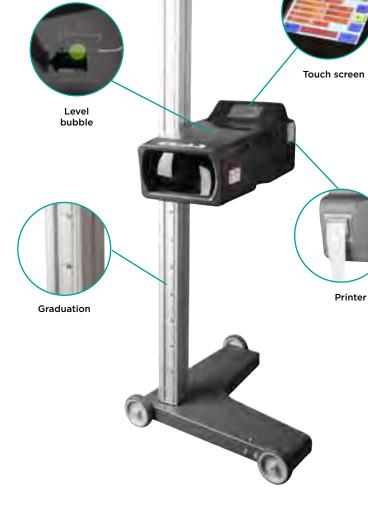








Flash to watch the video!



### **Specifications:**

AC 3010

 measuring range: Top and bottom alignment 0-6% (accuracy +/- 0,1%) Right and left alignment 0-10% (accuracy +/- 0,2%)

- light intensity: 150kcd
- 360° rotating aluminum column
- counterweight upward and downward motion
- 3-axis inclinometer compensating for irregularities in the ground electronically
- adjustable castors compensating for significant differences in ground levels
- housing height sensor
- ICD color tactile 5.7» screen
- integrated printer: Registration number/date/test result
- 12V rechargeable battery
- automatic standby
- simple and quick software updates (using a USB key)
- connections: RS232
- communication protocol: Net1, Net2
- dimensions: L.695xl.660xH.1780mm

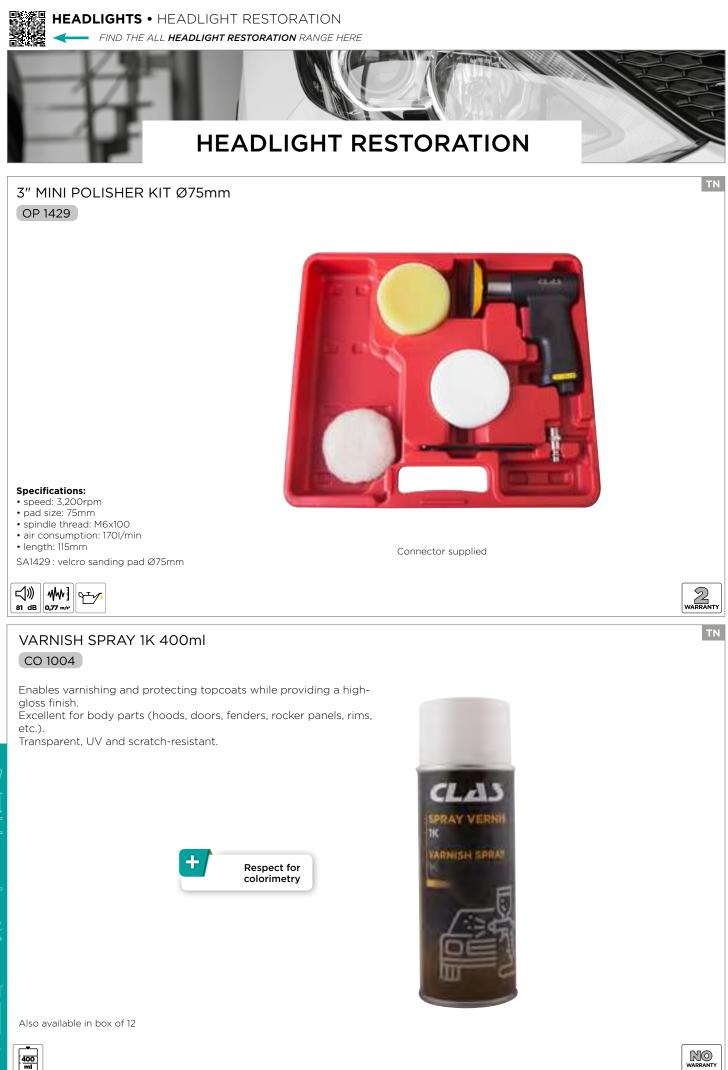
### **OPTIONAL**

DUAL LASER/CAMERA HEADLIGHT ADJUSTER SET-UP SA 9924

HEADLIGHT CALIBRATION AC 2013/AC 3010 HEADLIGHT RULE SA 9925

ТР

 $\sqrt{0}$ 



100

**AUTO GLASS •** GLASS REPAIRING FIND THE ALL **GLASS REPAIRING** RANGE HERE



### WINDSHIELD REPAIR KIT

### EG 9988

The Contents can be used to fit and remove bonded or beaded windscreens, as well as to repair impact damage.

You can work in different ways:

- with the cutting knife, using manual traction
- with single- or 2-operator ropes

The servo unit is ideal for creating a windshield-dedicated business, with an ergonomic,

all-in-one workstation.



- EG0086 : 6-drawer trolley
- drawer 1 conventional hand tool OS3200: 1/4" ratchet insert OS3000 : 1/2" ratchet insert OS 4020 combination wrench insert
- drawer 2
   EG1101BL : screwdriver insert
- drawer 3 OC1409 : dashboard protectors 4pieces OC 2204 universal rain/headlight sensor gel x5 OC5071 : cartridge gun
- Drawer 4 Windshield Cutting Inserts OC3351 SA9987: Windshield Cutting Foam Insert OC0302: Scraper and Cutter Set OC0200 : Gasket Cutting Knife OC7025: Box of 5 25mm Blades OC7038: Box of 5 38mm Blades OC2300: Pair of Pull Handles OC2100: Braided Wire Reel

- OC3100: square wire feeder OC6000: Wire Locking Lever OC4100: Wire Passing Tool OC0304: Handle Scraper OC5402: 100pc Trimmer Blader
- OC5497: 100pc Trimmer Blades • Drawer 5 Windshield Intervention Insert OC3352
- OC0501: Rope Insertion Tool
- OC0502: Windshield Mounting Tool
- OC8078: 5-piece Nylon Spatula Kit
- OC1700 : Wiper Blade Remover
- EG0002 : Washer Nozzle Cleaning Tool OC0600: Pair of Suction Cups
- OC3350 : Angled Round Butt Joint Tool
- Drawer 6
- OC2203 : Windshield Repair Kit OC8067 : Carbide Bit
- side storage
- EG8001 : Metal Workshop Bin OC3360 : 50m Adhesive Film





### INSERT WINDSHIELD CUTTER

OC 3351

Complete glazing cut-out insert



GLAZING INTERVENTION INSERT

OC 3352

Complete insert intervention glazing



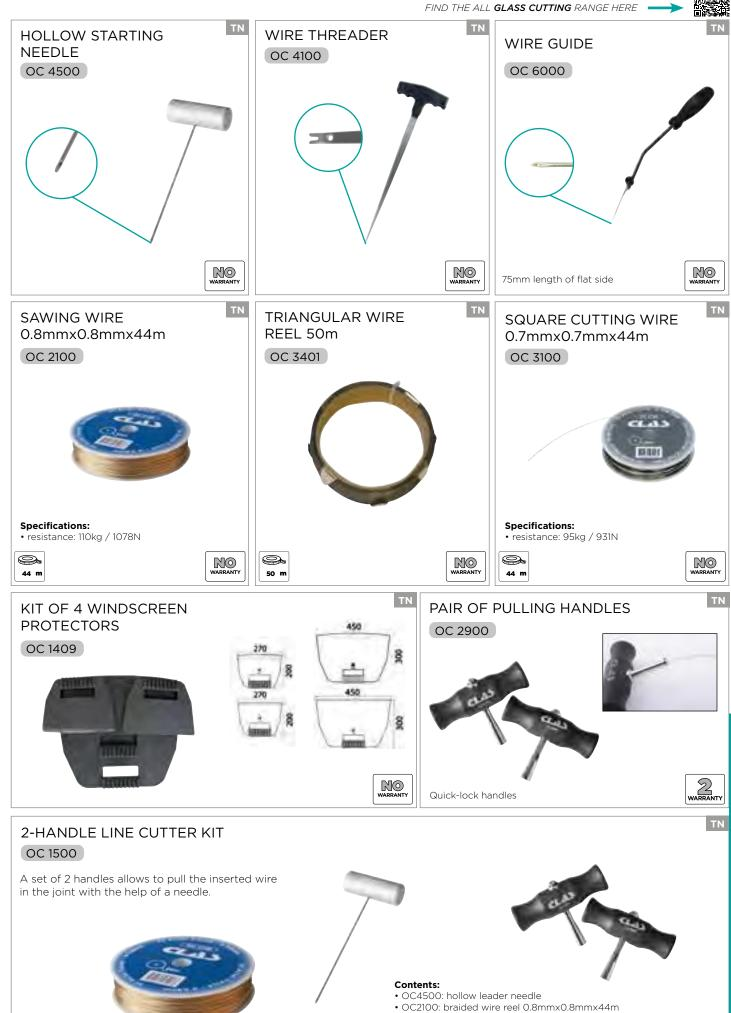
ADHESIVE FI OC 3360



ΤN

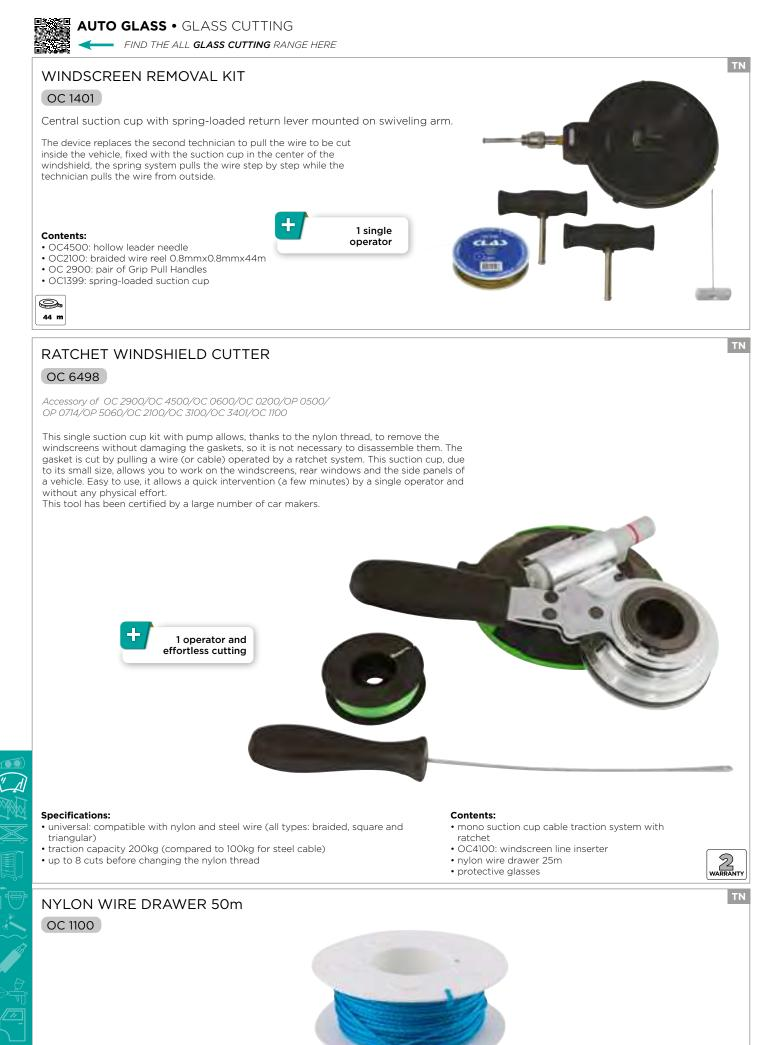
ΤN

ΤN



44 m

" <u>d</u>



50 m

### FIND THE ALL GLASS CUTTING RANGE HERE

### MOTORIZED WINDSHIELD CUTTING KIT OC 1402

Electrically assisted cutting system on all types of windshields by a single operator.

This tool allows you to work alone and without effort thanks to its electric assistance system. It cuts all types of windshields efficiently and effortlessly.

It is thus possible to remove "encapsulated" windows (windshield, window, quarter glass) without damaging the seal or the support.

The risks of touching the window and the various trimmings are reduced, guaranteeing a fast, precise and especially effortless work thanks to the 12V motor to be coupled to the vehicle's power supply. Moreover, thanks to its wireless remote control, the operator keeps control of all the cutting steps, both inside and outside the vehicle.



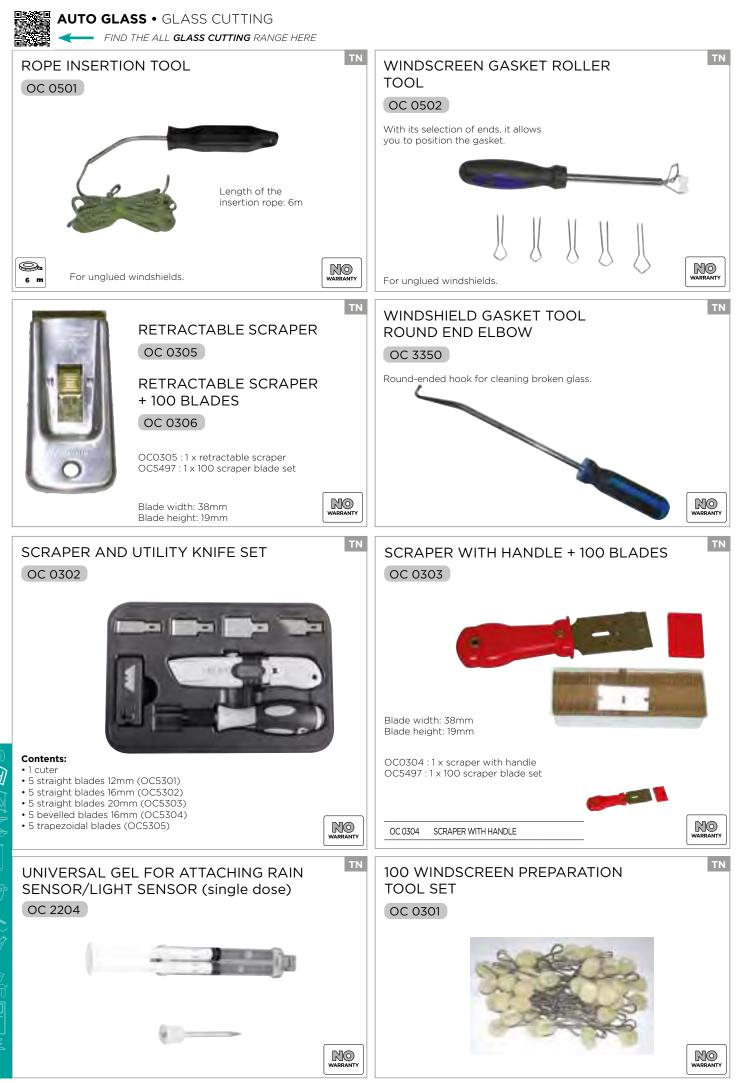


#### Contents:

- motor equipped with its suction cup, powered by a standard plug (cigarette lighter 12v, length 1.7m) supplied
- wireless remote control (for viewing and controlling wire tension)
- suction cup with attachment hook (to be positioned outside the window)
- suction cup with return pulley (to be positioned inside the vehicle)
- nylon thread spool

90 dB 1,60 m/s<sup>a</sup>



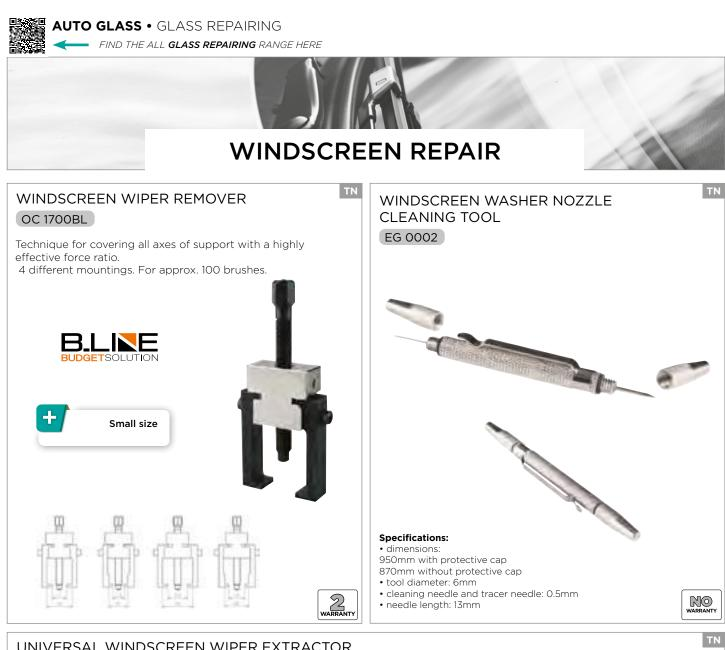


**AUTO GLASS •** GLASS HANDLING FIND THE ALL GLASS HANDLING RANGE HERE PNEUMATIC GUN FOR 370mm CARTRIDGES Precise cable with AND BAGS the regulator OP 5060 For silicons, glues, putties application with 310ml cartridges and 300,400 and 600ml bags. Specifications: • sound level: 80dB Supplied with 1 aluminum body and ring • air pressure inlet regulator from 4 to 8bar • total length: 470mm (10bar maximum) with 1/4" connection plastic spout SA5065 • length: 370mm • valve strength: 160kgf to 8bar • height: 270mm • progressive trigger to enable speed control ᡩᠯ ΤN AIR CAULKING GUN CARTRIDGE AND BAGS GUN 340mm 12:1 OP 5061 OC 5071 For the application of silicons, glues and putties with 310ml cartridges. For the application of silicons, adhesives and putties Connector supplied in 310ml cartridges and 300 and 400ml bags. Specifications: aluminum body Supplied with 1 • total length: 325mm plastic spout SA5065 1/4" connection • supply pressure: 5bar • progressive trigger to enable speed **Specifications:** control aluminum handle, body and ring • ratio: 12:1 • max. thrust: 4000Nm ୭ ᡩᢧ • total length: 340mm WARRANTY ΤN **12 CRIMPING NOZZLES** 12 V-SHAPED NOZZLES TAPERED NOZZLES 6-12mm Ø15x1,5mm L.100mm 10mm Ø15x1,5mm L.58mm Ø15x1,5mm L.105mm CO 1050 CO 1052 CO 1056 Output waist witdhe: adjustable from 6 to 12 mm Adjustable deportation from 0 to 9 mm Possible cutting right sidet/left side ΤN SCREEN ADHESIVE CARTRIDGE 290ml CO 1041 Permits adhesion of screens, rear windows, side windows etc. Use without Specifications: primary MS polymer NOTE - integrated primer • application width 10 to 14mm • drying: 2 hours at heart (at 20°C) Electronic leak detection • hardness: SHORE 60 stethoscope p.482

Also available in box of 12

290 ml NO

VARRANT











AUTO GLASS • GLASS REPAIRING *find the all glass repairing range here* 

### WINDSHIELD IMPACT SELF-REPAIR KIT

OC 2210

This tool allows the semi-automatic injection of roughing and finishing resins for "repairable" impacts.

Indeed, thanks to its 12V motorization (to be connected directly to the cigarette lighter), the compressor will first create a vacuum cycle before injecting the different resins. The multiple pressure and vacuum cycles will then allow the resin(s) to penetrate well in order to achieve a quick and durable repair.

The 12V UV curing lamp supplied in the kit will allow the resin to dry automatically thanks to its integrated timer. This intervention will thus avoid the aggravation of the impact (or the crack) to avoid the complete replacement of the glazing.







ΤN

### Contents:

- metal support equipped with a strong suction cup + 2 others
- 12V pressure/depression compressor
- UV3 Leds lamp 12V
- 12V power cord (cigarette lighter type)
- air hose 1.5m





# ELECTRONIC STETHOSCOPE LEAK DETECTOR

AC 5028

The electronic stethoscope allows you, simply by touching with the tip during static testing, to transmit the sound made by the target through headphones to locate engine pinging, bearing noise, slapping, etc.

It also lets you detect air leaks normally imperceptible by the human ear by making the ultrasounds made by an airflow audible.

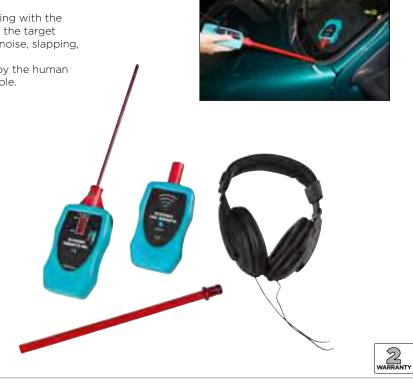
#### Specifications:

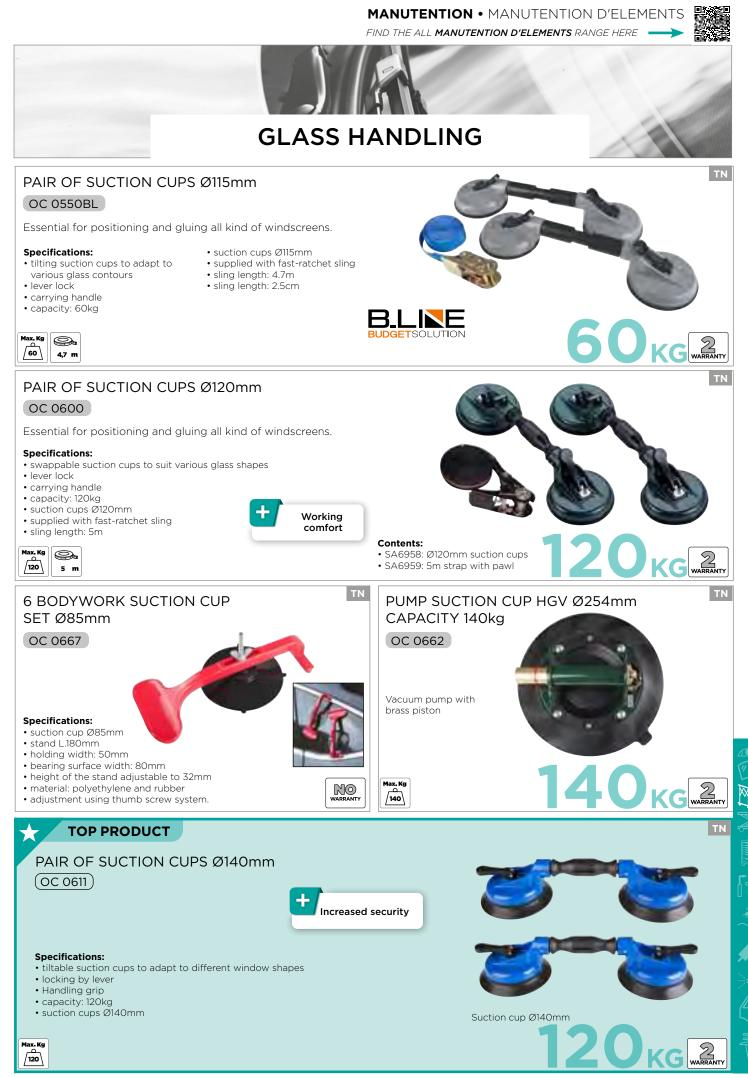
- can be operated with 2x9V batteries (6f22 type) or equivalent
- response frequency: 36000Hz to 44000Hz
- operating temperature: 0°C to 40°C
- storage temperature: -10°C to 50°C
- weight: amplifier 183g/transmitter 156g

### Contents:

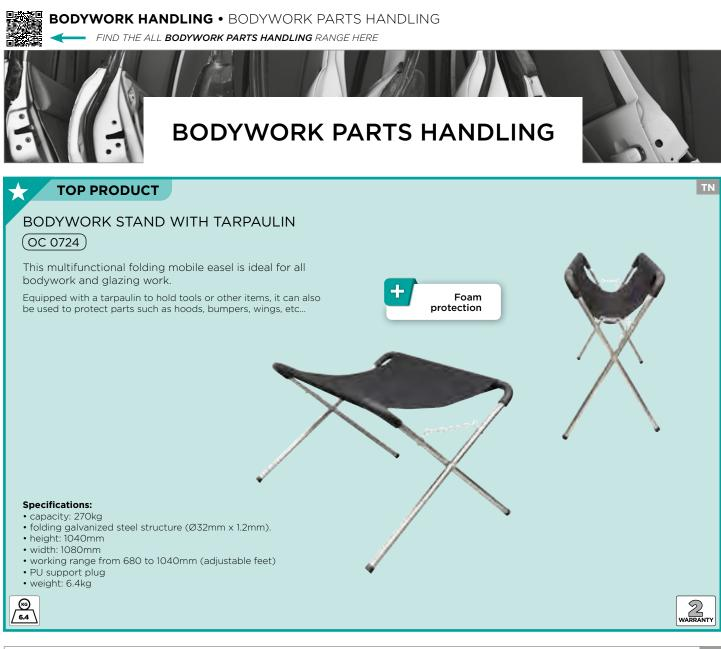
K

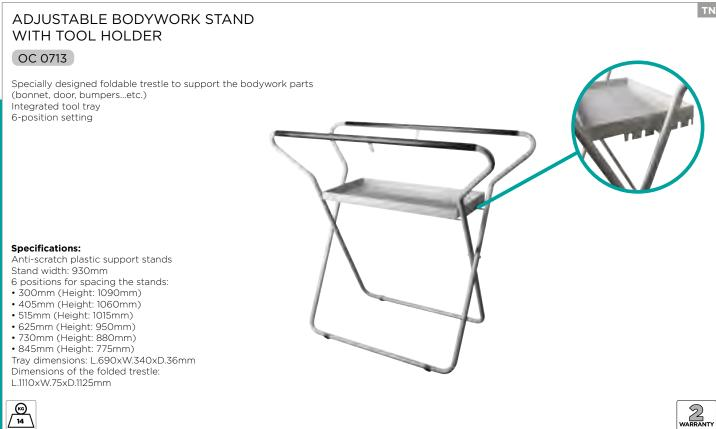
- amplifier 176x84x35mm
- ultrasonic transmitter 170x84x36mm
- headphones
- alu stethoscope probe 250mm
- plastic amplifier tube 270mm
- carrying case with foam





**CLAS** | 483





484 | **CLAS** |

FIND THE ALL BODYWORK PARTS HANDLING RANGE HERE

### UNIVERSAL TELESCOPIC BODYWORK STAND 23-138cm





TN

ΤN



### **Specifications:**

- width: 22.5 à 138cm
- height: 84 à 132cm
- anti-slip rubber-sheathed support arm
- support arm length: 86cm
- support arm width: 8cm
  capacity: 100kg
- 4 swiveling wheels, 2 of which have brakes



### PARTS/WINDSCREEN/COVERS DOLLY

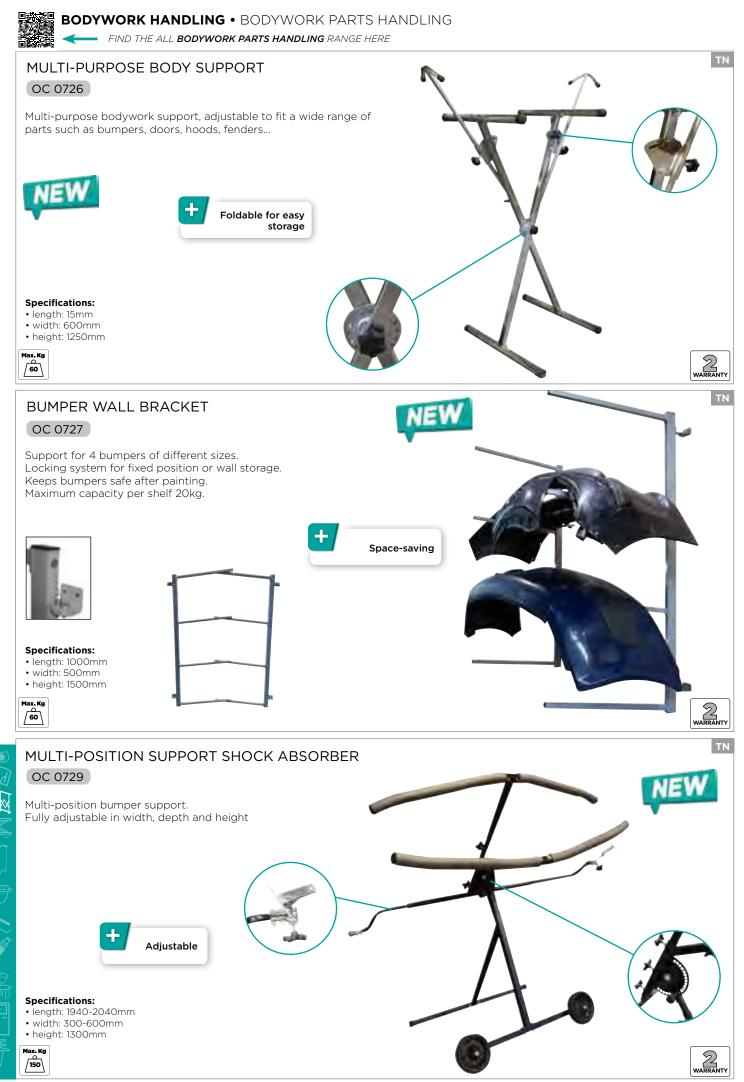
### OC 6041

#### **Specifications:**

- independent, sliding, foam covered support bars
- height of support bars: 570mm
- 6 modifiable compartments to hold the parts in total
- safety
- length: 1200mm • width: 700mm
- height: 775mm
- 2 of the wheels have brakes • Ø wheels: 90mm

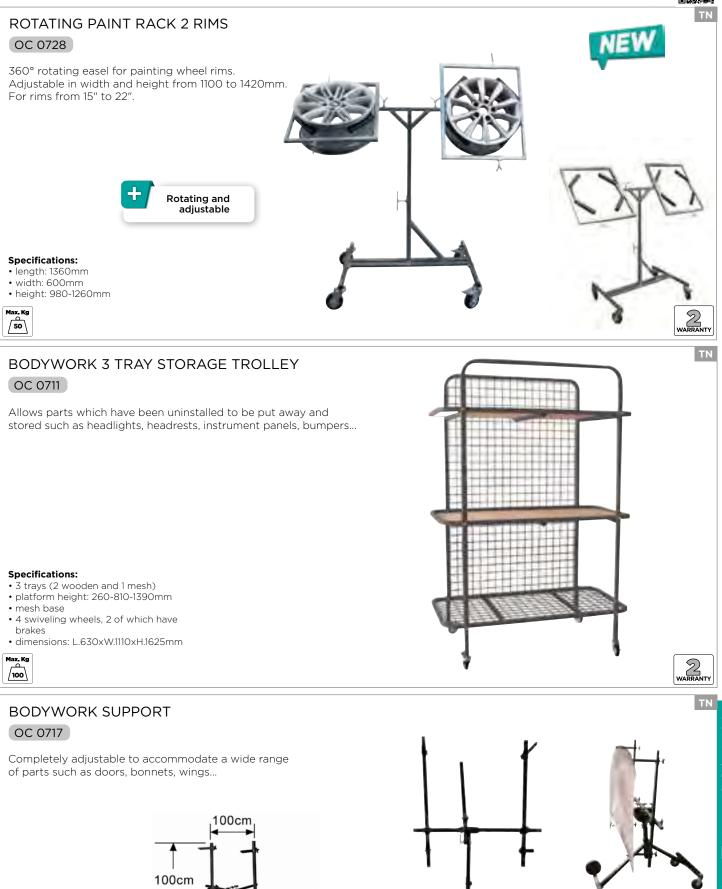






### BODYWORK HANDLING • BODYWORK PARTS HANDLING

FIND THE ALL BODYWORK PARTS HANDLING RANGE HERE



85cm

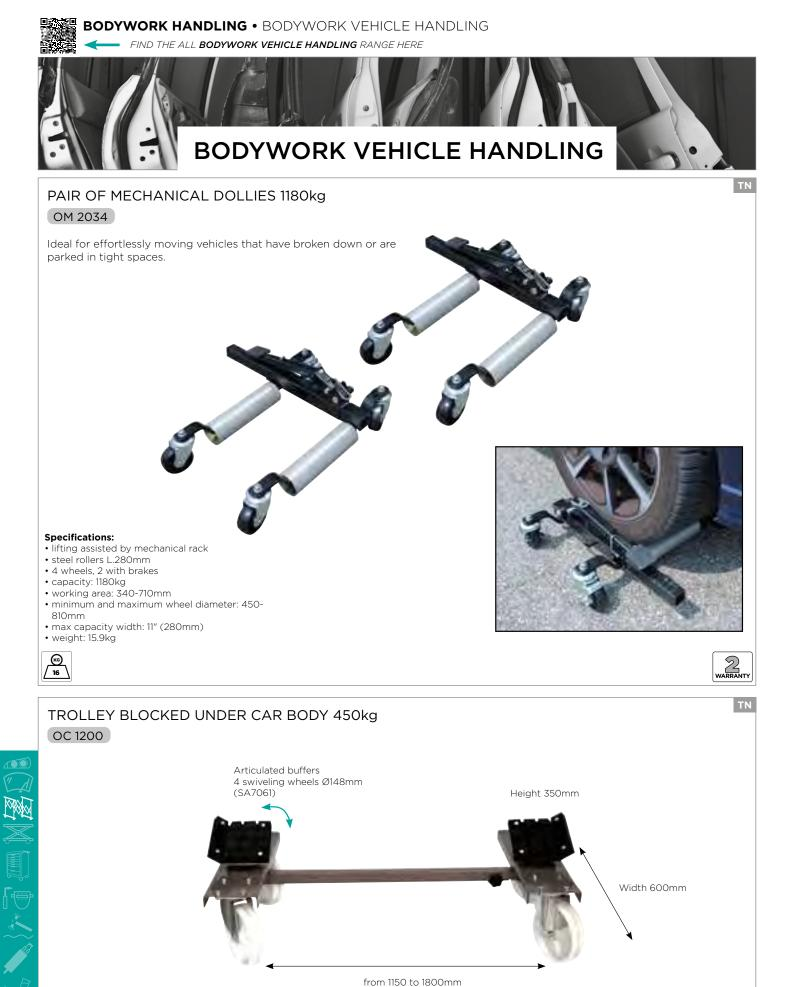
**Specifications:** • length: 960mm

• width: 780mm • height: 165mm

Max. Kg







Spare part of OC 1200/OC 1101/OC 1102


488 | **CLAS** |

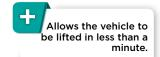
SA 7061

PIVOTING DOLLY WHEEL Ø148mm

Max. Kg

450





Supplied with:

• SA9151: lifting under the wheel Max. working height: 735mm Min. height: 100mm Wheel diameter from 480 to 730mm

• SA9152: lifting under the car body Max. working height: 835mm Min. height: 140mm



嚻

日第回 Flash to 公式 watch the video!

Specifications:

• 2 swivel wheels to facilitate handling

• safety pin: 5 secure heights

lifting by the wheel or the car body

mobile and fast





**BODYWORK LIFTING** 

FIND THE ALL BODYWORK LIFTING RANGE HERE



# ROLLER CABINET

BODY REPAIR ROLLER CABINET 190 TOOLS

CLA

EG0087 : 1 x 7 drawers roller cabinet OC0811 : 1 x hammer + block set (7 pcs) OM0749BL : 1 x riveting pliers SA0115 : 1 x plastic chisel OC0033 : 1 x trim clip plier OM8081 : 1 x lock grip plier 190mm

OM8080 : 1 x lock grip pliers 225mm OP1510 : 1 x 1/4»-3/8» d. mini ratchet wrench kit OP1203 : 1 x mini die grinder ø6mm 25,000rpm OM0643 : 1 x 5 carbide rotary rasps box EG0680 : 1 x drill set hss cobalt 5% (25pcs)

OS3000 : 1 x 1/2» ratchet insert (23 pcs)

OC1700BL : 1 x windscreen wiper remover OC0302 : 1 x scraper and utility knife set OC8078 : 1 x 5 pcs nylon trim removal set

OM0800 : 1 x extra flat splitting chisel OP1451 : 1 x ø13mm reversible drill OC6081 : 1 x wide bodywork spoon OC6080 : 1 x long bodywork spoon OP0099 : 1 x straight blowgun pen

OS5000 : 1 x plier insert (4 pcs)

SA0881 : 1 x hammering insert OM0801 : 1 x 6 pin driver set with base OM0803 : 1 x automatic punch

EG8009 : 1 x dispenser/hand towel roll stand for drawers EG8001 : 1 x metal workshop waste for drawer OS3200 : 1 x ratchet insert 1/4» (59 pcs)

OS4100 : 1 x combination wrench insert 6-24mm (17 pcs)

OS2000 : 1 x hex t-handle wrench insert 3-10mm (7 pcs)

OM0160 : 1 x rivoir hammer composite handle 1000gr

OM0170 : 1 x dead blow hammer with interchangeable tip 32mm

OS 3000



OS 4100

OS 5000





OS 0850

OS 2000



OC 6080

OS 1210

OS 1200

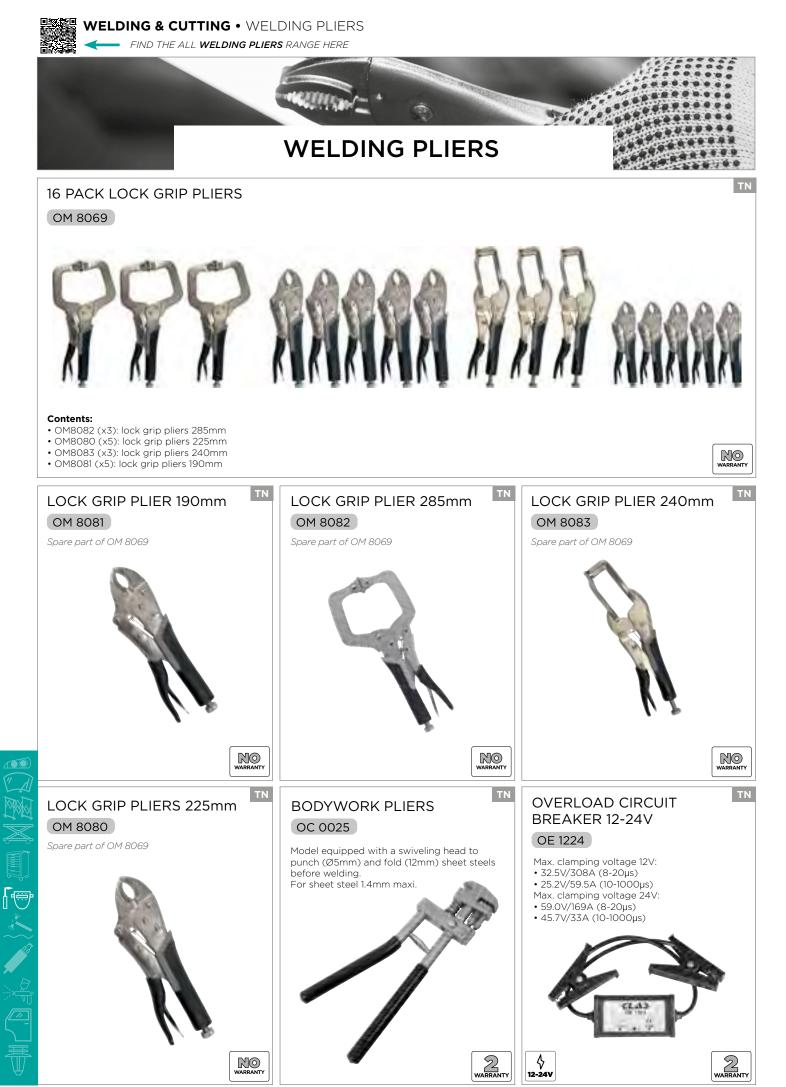






OSI200 : 1 x diamond screwdriver insert ph-slotted (8pcs) OSI210 : 1 x 7 pcs t10-40 diamond torx screwdriver insert





492 | **CLAS** |

### PULLING & RESTRAINING • BODYWORK CYLINDER

FIND THE ALL BODYWORK CYLINDER RANGE HERE





SA 0806	4T 1/4" HYDRAULIC HAND PUMP	Spare part of OC 0803/OC 0801
SA 0807	10T HYDRAULIC RAM	Spare part of OC 0804/OC 0802
SA 0808	10T 1/4" HAND PUMP	Spare part of OC 0804/OC 0802
SA 0803	1/4 HYDRAULIC MALE ADAPTER	Spare part of OC 0803/OC 0804/OC 0801/OC 0802
SA 0804	SPREADER PLIERS	Spare part of OC 0803/OC 0804/OC 0801/OC 0802
SA 0805	4T HYDRAULIC RAM	Spare part of OC 0803/OC 0801

### TOP PRODUCT

### 10T COLLISION REPAIR SET

### (OC 0804)

A must-have tool for automotive and industrial repair work on straightening, handling and lifting.

For SA 1815 :

- Delivered with a set of 5 sleeved extensions : • usable length: 546mm (with 590mm nozzle, Ø 30mm
- sleeve) (x1) • usable length: 300mm (with 342mm nozzle, Ø 30mm
- usable length: Softmin (with 234mm nozzle, Ø 30mm)
  usable length: 197mm (with 234mm nozzle, Ø 30mm)
- sleeve) (x1) • usable length: 97mm (with nozzle 140mm, Ø 30mm
- sleeve) (x1)

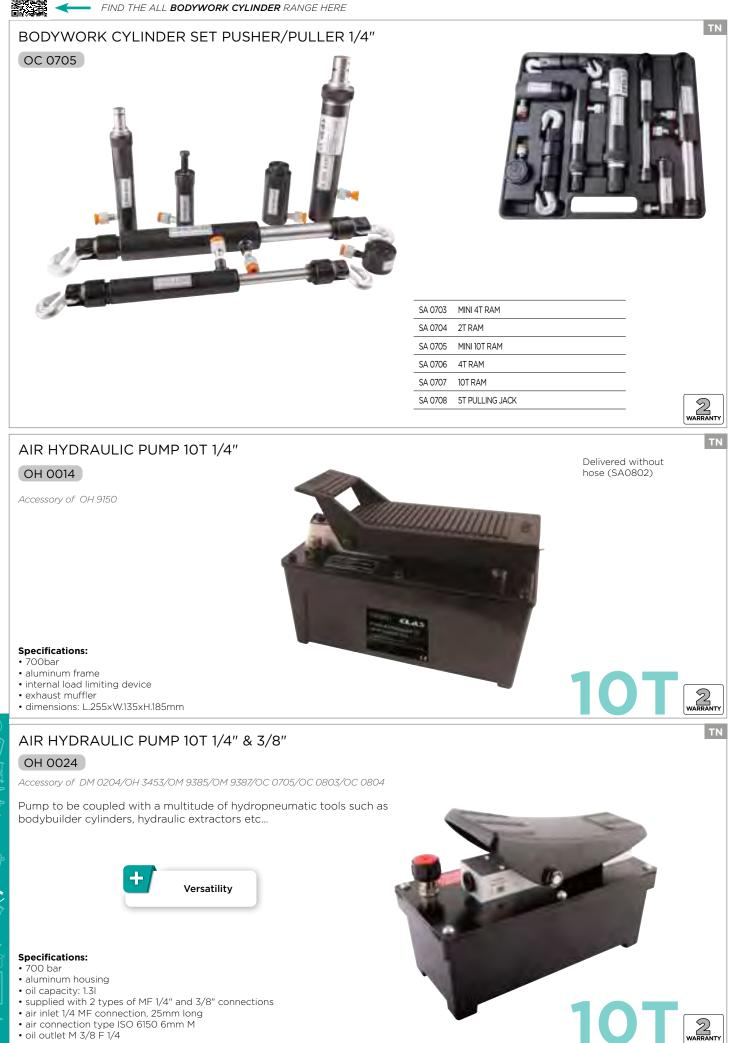
### Contents:

Max. T

/10 \

- SA0807: 10T hydraulic ram
- SA0808: 10T 1/4" hydraulic hand pump
- SA0804: spreader 500kg
- SA0802: hose 1/4"
- bit/support set
- SA1815: bodywork hydraulic ram 10T extension set



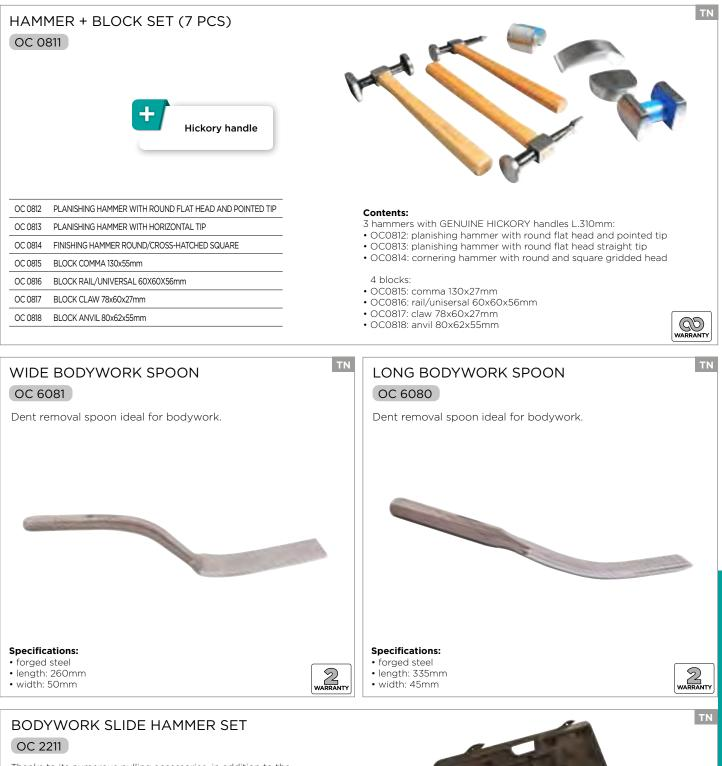


air connection type ISO 6150 6mm M
oil outlet M 3/8 F 1/4

### **PULLING & RESTRAINING • BODYWORK HAMMERS**

FIND THE ALL BODYWORK HAMMERS RANGE HERE





Thanks to its numerous pulling accessories, in addition to the weight, it can be used to straighten small body parts.

### Contents:

- hammer 4.5kg
- stroke 50cm
- handle with guard
- SA4221: pigs tail end
- SA4213: long curved hook 6cm SA4214: short curved hook 4cm
- SA4223: 90° hook U
- SA4216: 90° hook flat • SA4218: straight end
- SA4220: chain end
- SA4219: screwed end
- - | **CLAS** | 495





# PAINTLESS DENT **REMOVAL**

### AUTO DENT REPAIR KIT WITH SLIDE HAMMER

### OC 0113

This kit is designed to repair car bodies which have been damaged by hail, or small dents with no need to repaint the part.

The process consists of sticking plastic pulling tips with the gun and the glue especially made for bodywork, and to connect the inertial weight or the pulling lever and then have the painted sheet without damaging it. Then you can remove the pulling end with any cleaning solvent (not supplied) and the nylon chisel.

### Contents:

- SA0112: inertial stainless steel hammer+pulling end
- SA0113: pulling lever (DSP) to remove dents
- SA4205: glue gun 240V-200°C-30W
- SA3110: 8 glue sticks
- SA0114: 12 pulling tips of various diameters
- SA0115: nylon chisel to remove the pulling tips
- SA0116: bottle of solvent to remove the pulling tips
- 1 strong PVC box

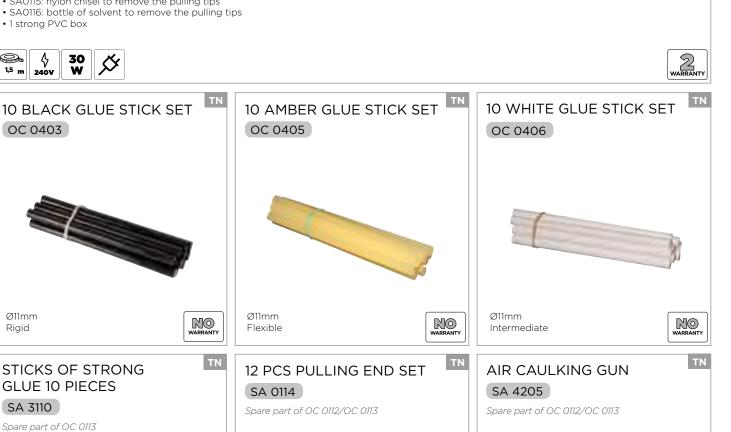
OC 0403

Ø11mm


SA 3110

Rigid




















498 | **CLAS** |

# PLASTIC REPAIRING

# REAR PARKING SENSOR PUNCH TOOL KIT Ø17-Ø22mm

### OM 0700

This hollow punch kit allows holes of the required diameter to be punched in the front and rear bumpers in order to install bumper sensors (reversing sensors).



#### **Specifications:**

- tempered steel hollow punch
- max. punch diameter: 4 to 6mm depending on the diameter of the hollow punch
- compatible with pawls and ratchet hammers
- 13mm hex drive



Requires a Ø8.5mm pre-punch

### COMPOSITION

OM 0717	EMPORTE-PIECES POUR CAPTEURS DE STATIONNEMENT Ø17mm
OM 0718	REAR PARKING SENSOR PUNCH TOOL Ø18mm
OM 0719	REAR PARKING SENSOR PUNCH TOOL Ø19mm
OM 0720	REAR PARKING SENSOR PUNCH TOOL Ø20mm
OM 0722	REAR PARKING SENSOR PUNCH TOOL Ø22mm
OM 0721	REAR PARKING SENSOR PUNCH TOOL Ø21mm


### OPTIONAL KITS OM 0700

OM 0730	REAR PARKING SENSOR PUNCH TOOL Ø30mm



ΤN





Allows the application of two-component adhesives in 50ml cartridges. Delivered with piston 2:1



Ideal for plastic repair



\$

### **BLACK STRUCTURAL GLUE 50ml** CO 1024

Accessory of OC 1024/OC 1025

### Specifications:

50 ml

- time required for structuring: 1min
- time required for drying: 5min
- 2K polyurethane glue



AEROSOL COOLANT FOR PLASTIC

Spare part of OC 6039

REPAIRS

SA 6039

With its freezing power of 45°C, the gas rapidly cools the various adhesives used in bodywork, and can also shrink metal parts (bearings).



### TWO-PART EPOXY GLUE 25ml CO 1067 All-materials bonding.

5 min epoxy glue is the glue for all those who want a fast (5-minute setting), ultra-resistant bond. This epoxy glue can be used on all substrates and materials: wood, metal, ceramics, glass, plastic, stone, earthenware, concrete, marble...

25 mi





ΤN

TN

500 | **CLAS** |

400 ml

### CORDLESS THERMAL STAPLER + 300 STAPLES KIT OC 6070

Ideal for autonomous plastic repair.

Easy to use thanks to its 4-position articulated head (fast approach to work in corners or confined spaces). Equipped with a thermal protection (30 seconds working cycle). Also equipped with a Led on the head for a better visibility. Stainless steel staples

























CO 6076





3.7V

4000mAh

### **Specifications:**

- length (without electrode): 220mm
- total length: 255 mm
- width: 35mm

USB-C

- heating temperature: 600°C
- input current: DC 5V 2A • output current: 3.7 8A Max
- battery: 3.7V 4000mAh Li-ion
- charging time : 3H

\$

12V

• capacity 400 staples with battery in one charge (hot stapler)

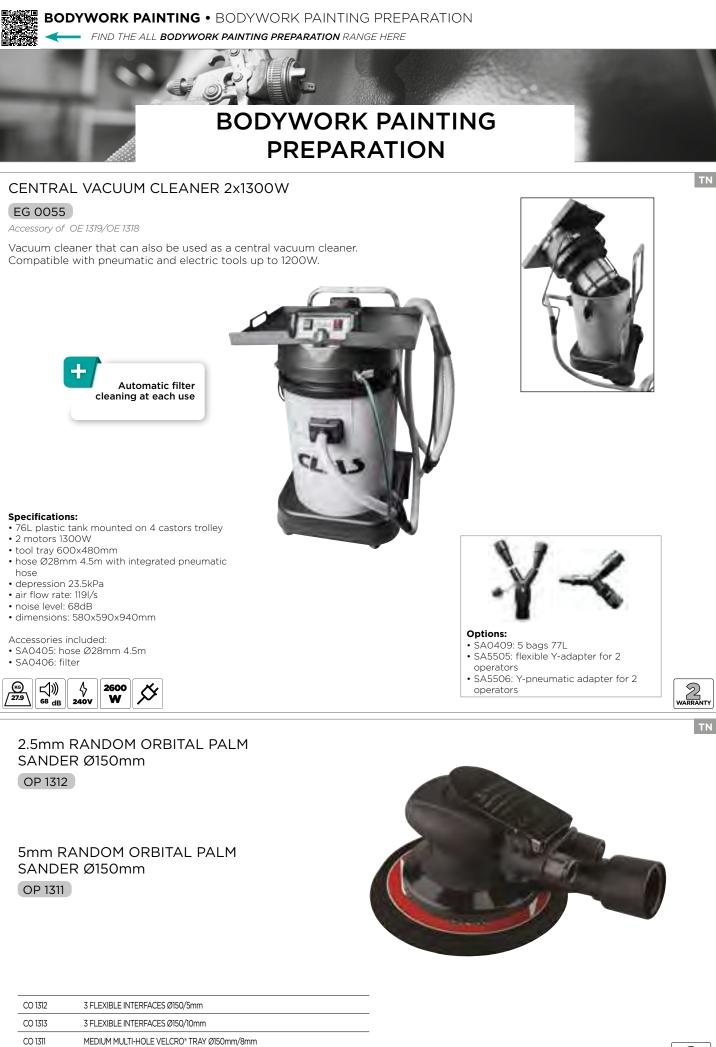


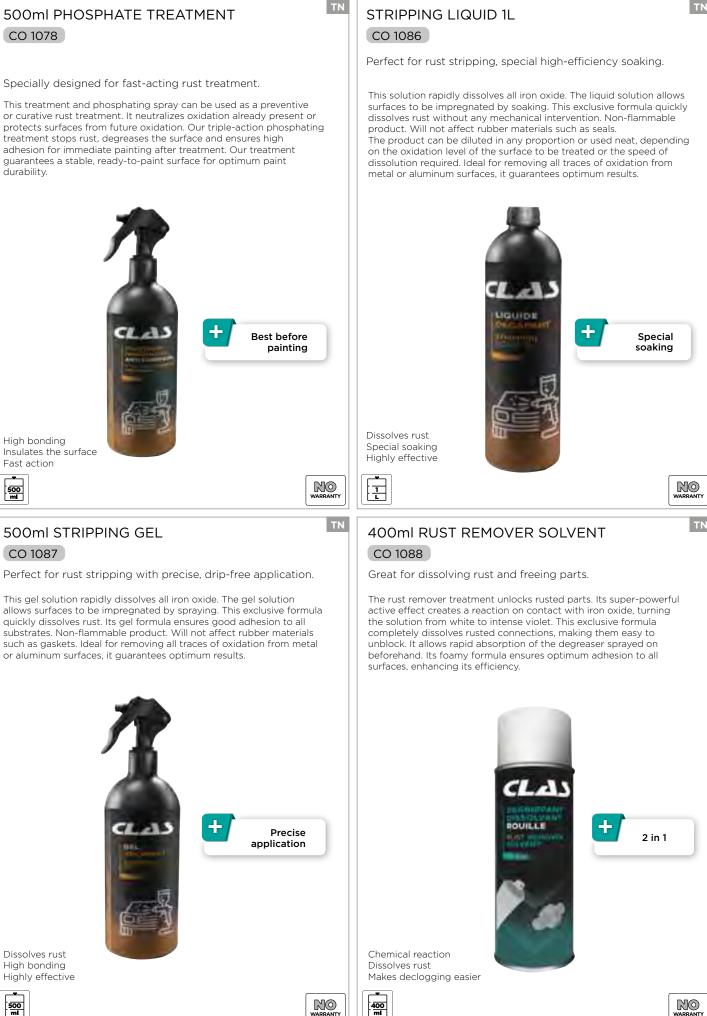
CO 6072	BOX OF 50 STAPLES M Ø 0.6 MM
CO 6073	BOX OF 50 STAPLES V Ø 0.8 MM
CO 6074	BOX OF 50 STAPLES S Ø 0.6 MM
CO 6075	BOX OF 50 STAPLES S Ø 0.8 MM
CO 6076	BOX OF 50 STAPLES U Ø 0.6 MM
CO 6077	BOX OF 50 STAPLES U Ø 0.8 MM

Adjustable head,

4 positions

WARRANTY





500 ml

500 ml

**BODYWORK PAINTING •** BODYWORK PAINTING PREPARATION FIND THE ALL BODYWORK PAINTING PREPARATION RANGE HERE



### BODYWORK PAINTING • BODYWORK PAINTING PREPARATION

FIND THE ALL BODYWORK PAINTING PREPARATION RANGE HERE

### CONSUMABLES







ΤN



PAINT		
CO 1002	PLASTIC PRIMARY SPRAY 400ml	Color: transparent
CO 1004	VARNISH SPRAY 1K 400ml	Respect for colorimetry
CO 1027	EXPRESS PAINT REMOVER SPRAY 500ml	Active formula: quick and efficient
CO 1001	DARK GREY GARNISHING PRIMER 500ml	
CO 1042	LIGHT GREY FILLER PRIMER 500ml	Fast drying time Quick sanding
CO 1044	BLACK FILLER PRIMER 500ml	







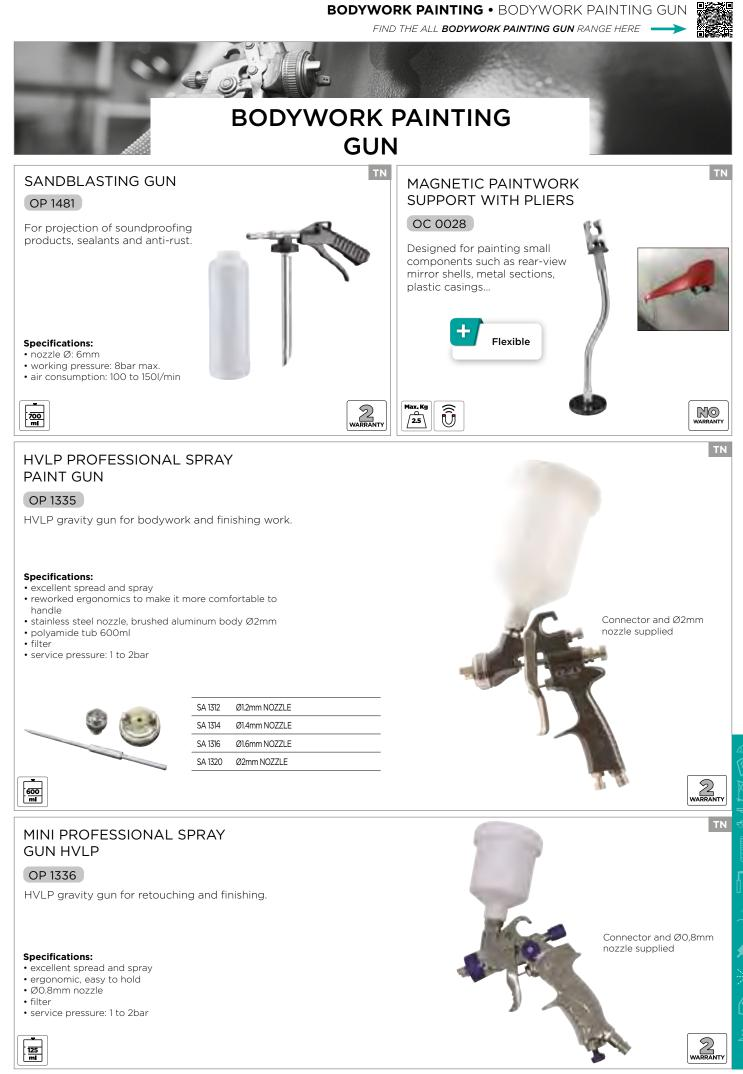


aa	
100	-
100	am
	100
	See 5

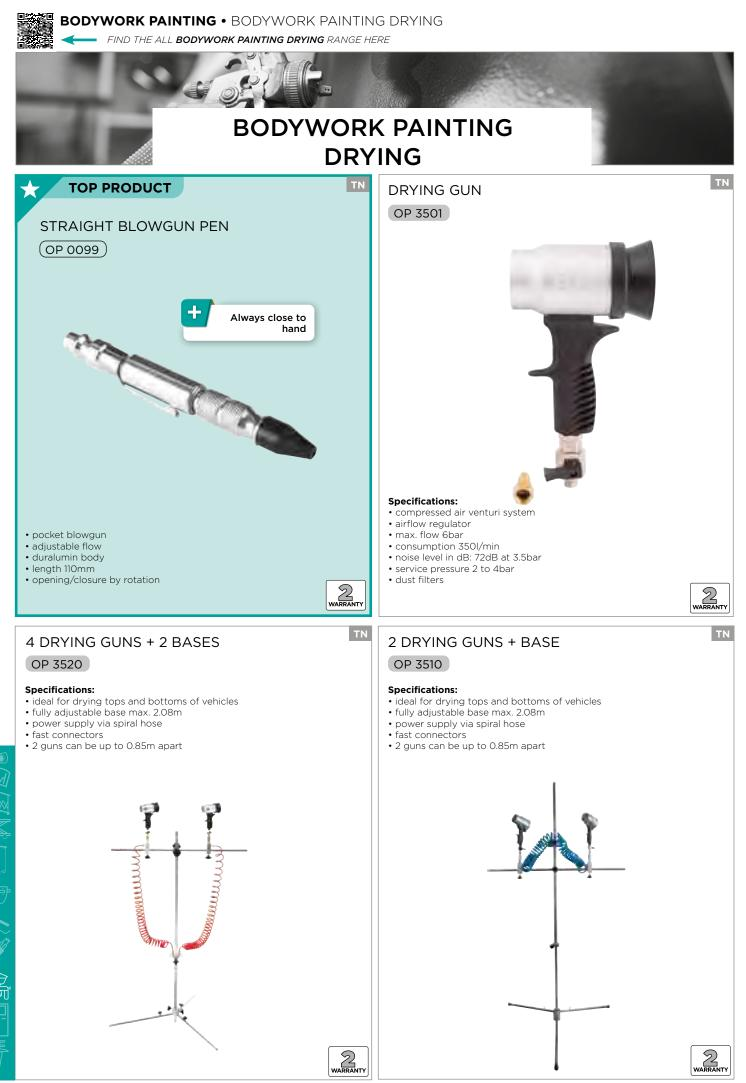
BODYWORK			
CO 1003	BUMPER STRUCTURING SPRAY MEDIUM GRIT 400ml	Scratch-resistant	
CO 1029	BODY REPAIR DEGREASING/CLEANING SPRAY 500ml	Degreases and removes silicone Antistatic	
CO 1033	ANTI STONE-CHIP SPRAY 400ml	Exclusive thick formula, remains supple after drying	
CO 1035	NO RUST SPRAY 400ml	Transparent	
CO 1086	STRIPPING LIQUID 1L	Special soaking	
CO 1087	500ml STRIPPING GEL	Precise application	
CO 1088	400ml RUST REMOVER SOLVENT	2 in 1	
CO 1078	500ml PHOSPHATE TREATMENT	Best before painting	
CO 0505	5 PLASTIC RENOVATION WIPES	Frankrige	
CO 0504	5 CHROME RENOVATION WIPES	Easy to use	
CO 0506	BODYWORK DEGREASER 1L	Cleans and degreases all types of dirt.	
CO 0507	BODYWORK DEGREASER 5L		

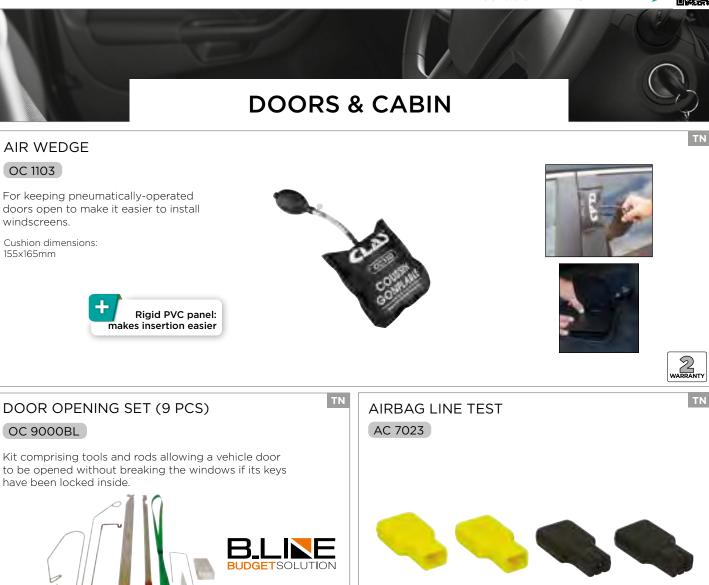


GLUE			
CO 1047	GREY GLUE AND MASTIC CARTRIDGE 310ml		
CO 1048	BLACK GLUE AND MASTIC CARTRIDGE 310ml		Adhesion without primer on metallic surfaces
CO 1022	WHITE GLUE AND MASTIC CARTRIDGE 310ml	$\bigcirc$	
CO 1023	MULTI-FUNCTIONAL GLUE SPRAY 400ml		With no filament, it remains flexible after drying
CO 1024	BLACK STRUCTURAL GLUE 50ml		Ideal for plastic repair
CO 1034	ANTI GRAVEL MS POLYMER BLACK CARTRIDGE 310ml	$\bullet$	
CO 1057	ANTI GRAVEL MS POLYMER BEIGE CARTRIDGE 310ml	$\bigcirc$	Ideal for spray-on joints
CO 1058	ANTI GRAVEL MS POLYMER GREY CARTRIDGE 310ml		



| **CLAŠ** | 505





Strictly for professional use only. Supplied without instructions.



| **CLAS** | 507

ΤN

